




CRM WG - 2019, General Information







Energy Community Regulatory Board

Work Program 2019

2019 CRM WG Meetings

- 42nd Meeting, Vienna, 29 January 2019
- 43th Meeting, Brussels, 24 June 2019
- 44th Meeting, Sarajevo, 22 October 2019

CRM WG Deputy Chair: Mrs Salome Janelidze

2019 Task Forces

TF1 – Retail market monitoring

Co-Leaders: Mr Igor Telebak, Mr Aca Vučković

TF2 – Consumer Protection

Leader: Mr Florian Pichler

TF3 – Quality of Supply

Co-Leaders: Stefanovska Angelovski, Dubajić, Koval

TF4 – Prosumers

Leader: Mr Petrit Haziri

TF5 – Power Losses

Customers and Retail Markets - Agenda Overview



- 1. Monitoring report on the functioning of gas and electricity retail markets in the Energy Community
 - [Approval]
- 2. Prosumer survey
 - [Agreement on written approval]
- 3. Update on other CRM WG activities
 - [Information]
- 4. CRM WG Work Program 2020
 - [Approval]

Market Monitoring Report (TF1-WS1)





MONITORING REPORT ON THE FUNCTIONING OF GAS AND ELECTRICITY RETAIL MARKETS IN THE ENERGY COMMUNITY IN 2018

Background

- Assess the electricity and gas markets in the EnC
- Identification of potential barriers
- Recommendations on potential improvements

Report covers

9 EnC Contracting Parties, partly CRO and GRC

Methodology

- 3 detailed questionnaires to NRAs (electricity, gas and customer protection)
- Document approved by CRM WG 18 Nov 2019

Market Monitoring Report (TF1-WS1)





A. INTRODUCTION

B. FINDINGS: ELECTRICITY

Market characteristics, Switching, End-user prices,
 HH price breakdown, Price regulation

C. FINDINGS: GAS

Market characteristics, Switching, End-user prices,
 HH price breakdown, Price regulation

D. CONSUMER PROTECTION AND CUSTOMER EMPOWERMENT

 Background, SLR and disconnections, Vulnerable customers, Energy Poverty, Customer information, Customer complaints, Service quality

E. MAIN FINDINGS AND CONCLUSIONS

Market Monitoring Report Main Findings - Electricity





- Total sale to final customers increased by 2.24 %, (without UKR increase 1.29 %), households consumption decreased
- Retail markets still highly concentrated (3 largest companies market share above 90 %; exception BIH 83.8 % & UKR 32 %)
- All customers can choose suppliers in BIH, KOS*, MLD, MNG
 & SRB; UKR-non HH, dynamics specified in ALB, GEO & MKD
- Only a limited number of customers switched their suppliers in BIH, MKD, KOS*, SRB & UKR (HH only in GRC & SRB), significant increase in MKD, SRB & UKR, decrease in BIH
- End-user electricity prices for households vary substantially (from 4.1 EUR cent/kWh in UKR to 10.27 in MNG) – EU: 20.8
- End-user electricity prices for industry more harmonized (from 5.36 in MNG to 7.59 in MKD)
- Prices for HH regulated in all CPs (except MNG); majority of non-HH customers have regulated prices (MKD & SRB small customers, BIH-0.4kV; no reg: ALB-35kV; KOS*-TSO network)

Market Monitoring Report Main Findings - Gas





- ALB, KOS* & MNG do not have gas markets
- Gas consumption decreased in the period 2012-2018 (40 %)
- Number of active suppliers ranged from 4 in BIH to 234 in UKR
- End-users of gas supplied mainly by regional retail suppliers, only in CRO, GRC, GEO, SRB & UKR distribution networks with more than one supplier; CRO, GRC & MKD: customers connected to transmission networks supplied by one supplier
- All customers can choose suppliers, but switching rates are low
- Obstacles to retail market entries mainly come from reasons other than retail market design – scarce infrastructure and status of wholesale market development (e.g. single source of gas, poor access to liquid wholesale markets)
- End-user HH gas and industry prices increased (except MOL & UKR industry); HH much lower than EU average, industry near EU level; cross-subsidization reduced
- Regulated end-user prices for HH (exceptions MKD and CRO)

Market Monitoring Report Main Findings - Customers





- Appointed electricity SLR, except in GEO & UKR, CRO & GRC
- Gas SLR exists in MKD, MOL, SRB & UKR
- HH disconnections due to non-payment in electricity vary substantially (0.9 % 11.19 %) previous report (1.89 % 10.92 %)
- Vulnerable customers and protection measures defined in most CPs (including disconnection and social benefits to cover energy expenses); the share of vulnerable customers varied between 0.77 % in BIH to 8.01 % in GRC
- Customers informed about price changes in advance
- Monthly billing based on actual consumption in all CPs
- Intelligent (smart) metering systems roll-out in BIH, KOS*, MNG, MKD (KOS 6.26 % – MNG 76.91 %)
- Wide choice of payment methods
- Mostly reasonable timelines for processing complaints.
 Majority of complaints refer to bills; in BIH & UKR significant part is related to QoS

Customers and Retail Markets – Agenda Overview



- 1. Monitoring report on the functioning of gas and electricity retail markets in the Energy Community
 - [Approval]
- 2. Prosumer survey
 - [Agreement on written approval]
- 3. Update on other CRM WG activities
 - [Information]
- 4. CRM WG Work Program 2020
 - [Approval]

TF4: Prosumers





Survey on Prosumers

- Assessing the upper level of 'prosumers' capacity qualifying them as small generators
- Legal procedures, identifying potential barriers
- Recommendations on potential improvements
 - Detailed questionnaire on regulatory framework for prosumers prepared, data collection finalized
 - Draft report that covers 9 EnC Contracting Parties + GRC & ARM prepared and discussed
 - Editorial work in its final stage
 - Survey to be approved by CRM WG
- Agreement on ECRB Written Approval Procedure

Customers and Retail Markets – Agenda Overview



- 1. Monitoring report on the functioning of gas and electricity retail markets in the Energy Community
 - [Approval]
- 2. Prosumer survey
 - [Agreement on written approval]
- 3. Update on other CRM WG activities
 - [Information]
- 4. CRM WG Work Program 2020
 - [Approval]

TF1: Retail Market Monitoring





WS1:

Market Monitoring Report on the functioning of gas and electricity retail markets in EnC CPs


WS2:

Input to the annual market monitoring report of ACER-CEER on retail market developments

- Breakdown of household prices based on retail offers
- NRAs completed questionnaire on electricity and gas offer breakdowns
- Requested data submitted to ACER
- ACER-CEER published Report on 30 October 2019

TF3: Quality of Supply





Joint CEER-ECRB benchmarking report on QoS

- Special TF established
 - Commercial quality
 - Voltage quality & Continuity of supply
 - Gas quality
- Close contact with CEER established (joint sessions of ECRB CRM WG and CEER QoS TF)
 - Data collection questionnaires finalized and approved
 - Questionnaires completed by seven CPs (ALB & MOL to submit their responses)
 - Joint session of two TFs in Vienna 14-15 Nov 2019
 - Bulk of work in 2020

TF5: Power Losses







Energy Community Regulatory Board
Work Program 2019


Contribution to the 2nd CEER Report on Power Losses

- Benchmark the level of network losses in European and Energy Community countries
- Financial, environmental and technical importance of losses reduction
- Identify different national practices regarding the definition and calculation of such losses
 - NRAs completed questionnaire on network losses
 - Requested data submitted to CEER
 - Draft report to be finalized by 12 Dec 2019
 - CEER CRM WG to approve report on 10 Jan 2020
 - CEER GA approval planned for 23 Jan 2020
 - Report to be published afterwards

CRM WG Work Program 2020







Energy Community Regulatory Board

Work Program 2020

TF1 – Retail Market Monitoring

Co-Leaders: Mr. Igor Telebak, Mr. Aca Vučković

- Retail Markets Monitoring Report
- Input to the ACER-CEER market monitoring report

TF2 – Customer Protection

Leader: Mr. Florian Pichler

Joint ECRB-CEER-MEDREG customer workshop

TF3 – Quality of Supply

Co-Leaders: A. Stefanovska Angelovski, N. Dubajić, R. Koval

- Joint CEER-ECRB benchmarking report on QoS
- Policy guideline on QoS (in cooperation with ECDSO-E)

TF4 – Digital Communication Channels

TF Leader: Mr. Petrit Haziri

Report on customers next generation and digital channels

TF5 – E-mobility

TF Leader: Mrs. Dragana Josimović

Survey on legal, regulatory, technical and economic aspects



