

Presentation of EnExGroup

1st SEEGAS JSC | Vienna | 16-17 September 2021






Energy Exchange Group

Hellenic Energy Exchange S.A. (HEnEx)

- Private company operating Spot & Derivatives energy markets
- Nominated Electricity Market Operator (NEMO) for the Electricity Spot Markets in Greece

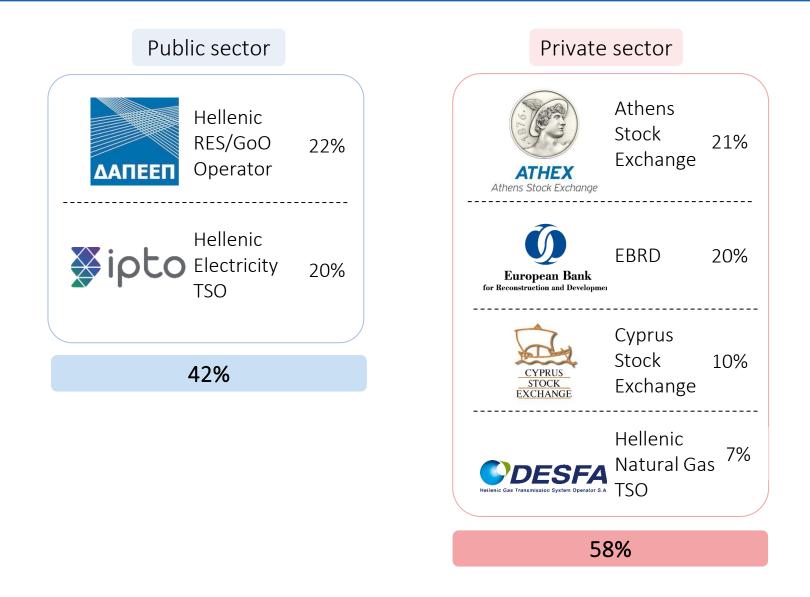
EnEx Clearing House S.A. (EnExClear)

- Private company clearing Spot Energy Markets
- 100% owned by HEnEx





Shareholders

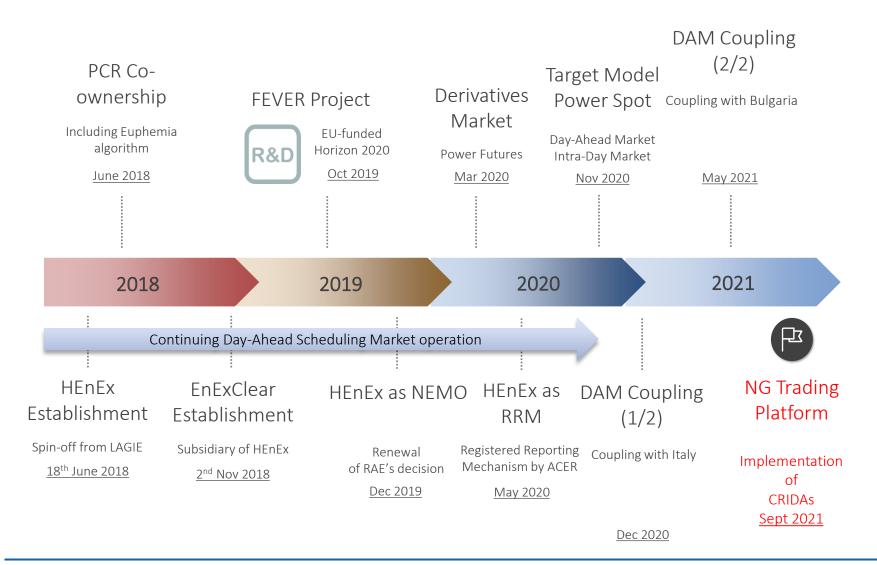




Hellenic energy market model

	SPOT Markets				Energy Derivatives
Market	Power Spot Day-Ahead & Intra- Day Markets	Gas Spot* *Spot gas trading platform in progress	Power Balancing	Gas Balancing	Power Derivatives
Type of Market	Physical	Physical	Physical	Physical	Cash Settlement with optional Physical Delivery
Market Operator /TPO	HENE Energy Exchange S.A.	HEENE Exchange S.A.	∛ ipto	DESFA	HEERE ERERGY Exchange & A.
Clearing and Risk Managemen t	Enex Clearing House S.A.	ENEX Clearing House S.A.	Ene Clearing House S.A.	NETWOR CAR TARKANGAGO System Operator 5 A	ELEGATING HOUSE
Platforms &Technical Services	Athens Exchange Group	ATHEX GROUP Athens Exchange Group		VERTAGE CRAT FORMULATION System Contrains 5 A	Echarge Croup
Regulatory Authority	PARE RALE POMIETINI APRIL ENEPTEIAL				







Upcoming Developments

	RZ-GR	
Power Spot	Power Spot	Gas Spot
/	/	()

CRIDAs

September 21, 2021 (Delivery Sep 22, 2021) HEnEx will start operating three Complementary Regional Intraday Auctions (CRIDAs) and foresees its inclusion in the European Cross-Border Intraday (XBID) initiative in 2022.

Crete interconnection

October 2021

Implementation of the hybrid model for the operation of Spot market in Crete during Phase I.

Gas trading platform

Autumn 2021

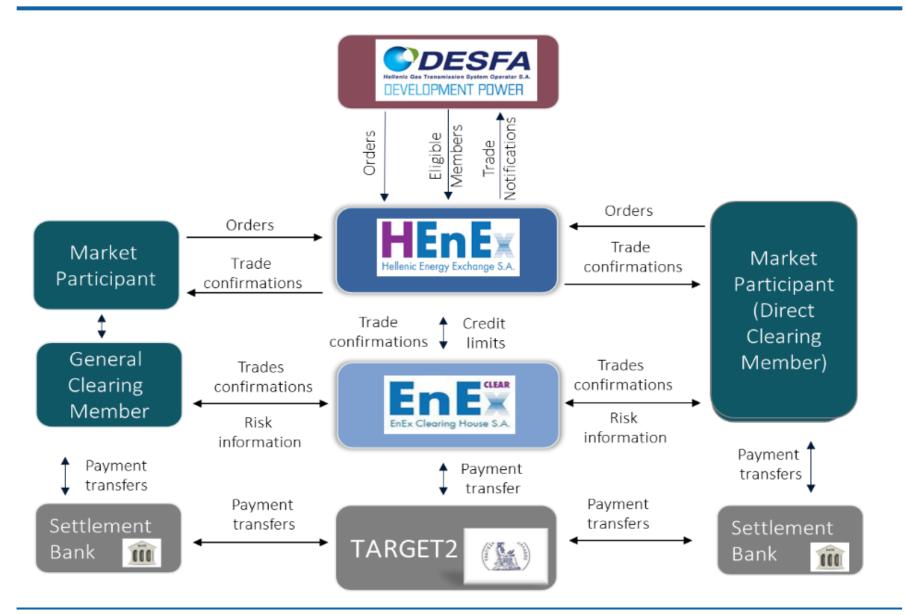
In collaboration with DESFA, RAE and the Ministry of Environment, HEnEx will open the door for new trading opportunities and efficient utilization of new gas projects, for the benefit of all participants in the region.

Image source: iene

Image source: eeueuropa



Gas Market Structure





Power Market Traing & Clearing Statistics

- 59 Market Participants in DAM, IDM and Balancing
- 8 Clearing Members
 - 5 General Clearing Members
 - 3 Direct Clearing Members
- More than 180 MWH average daily traded volume in July for DAM-IDM
- More than 37 mil. € average daily clearing value in July for DAM-IDM
- More that 32 mil. € average weekly clearing value in July for Balancing Market
- ▶ 14.9 mil. € Default Fund and 98.3 mil. € Collaterals for DAM-IDM
- 32.7 mil. € Default Fund and 43.4 mil. € Collaterals for Balancing Market





More info and contact: Web site: www.enexgroup.gr/ Email: Info@Enexgroup.gr Tel : (+30) 210 33 66 875 Address: 110 Athinon Avenue, Athens 104 42, Greece

