



PRESENTATION OVERVIEW AND GOAL

- 1. Overview of the hydrogen production technologies not only P2G application
- 2. Overview of the hydrogen production costs
- P2G's role in the energy systems of the future

To goal is to introduce and start the discussion within the Contracting Parties about hydrogen technologies and P2G

1) Overview of the H₂ production technologies



Current Large Scale – Hydrocarbon based

1) Steam methane reforming – SMR

 $CH_4 + H_2O(+heat) \rightleftharpoons CO + 3 H_2$ natural gas or other + pressurized steam → synthesis gas Subsequently water-shift gas reaction CO + H2O → CO2 + H2 (+ small amount of heat)

- Majority of H₂ produced today
- Carried out in refineries, very CO₂ intensive (ca 1t H₂: 9t of CO₂

2) Autothermal reforming - ATR

 $2CH_4+O_2+CO_2\rightarrow 3H_2+3CO+H_2O(+heat)$ or 4CH₄+O₂+2H₂O→10H₂+4CO

3) Coal Gasification

3C (i.e., coal) + O2 + H2O → H2 + 3CO Subsequently water-shift gas reaction

- 4 times more CO2 than ATR

CCS is needed to make them less GHG intensive: electrolysis can be used to produce O₂

Electrolysis ADD pyrolisys somewhere

1) Alkaline Electrolysis – AEL

uses a saline solution to separate hydrogen from water molecules by applying electricity (Hydrogen Council)

2) Proton-exchange Membrane – PEM

"PEM is slightly less mature and uses a solid membrane to separate the hydrogen











PEM electrolyser ITM Power Alkaline electrolyser McPhy SOEC electrolyser Sunfire

3) Solid Oxide Electrolysis - SOEC

hydrogen production by high temperature electrolysis of steam

GHG intensity mix of the used electricity defines the GHG intensity of the hydrogen: green hydrogen, blue hydrogen, grey hydrogen.

Nota bene, H₂ generated by electrolysis can also be grey!

1) Overview of the H₂ production technologies II



Pyrolysis – H₂ production from CH₄

"Pyrolysis is a process of chemically decomposing organic materials at elevated temperatures absence of oxygen" (Azocleantech)

Produces hydrogen and coal

e.g.:

Kværner process

Endothermic reaction. In a plasma burner at 1.600C without the presence of oxygen separates C and H from C_nH_n

2) continuous catalytic Chemical Vapor Deposition – ccCVD – experimental

Produces carbon nanotubes

Carbon can be used as by-product in high-tech industry

Methanation of Hydrogen – CH₄production from H₂

- 1) Thermocatalytic Methanation
- 2) Biological Methanation

Possible continuation of electrolysis

Expensive but current natural gas infrastructure, appliances and power generation infrastructure and can be used without modification ____

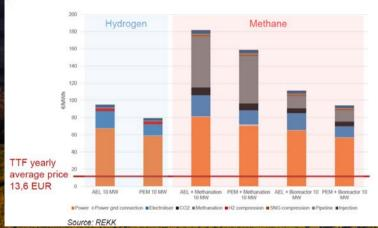
Don't use CH₄ produced from H₂ to produce CH₄ !! !-O

1) Overview of the H₂ production costs



COSTS

REKK calculation on the LCOE values of the P2M process – German wholesale market 2019



E REKK

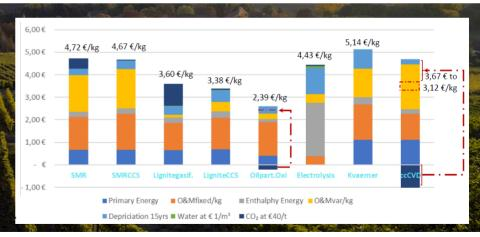
- Electricity price and load factor based on 2019
 German market characteristics
- Optimal load factor: 7354 hours
- Average power price: 31 EUR/MW
- CO₂ price: 50 EUR/ton
- The LCOE value is lower by around 10 EUR for all technologies.

Hydrogen production by electrolysers*	Capex (€/kW)	OPEX %/yr Capex	System Efficiency (HHV**)	Electricity (4.000-5.000hr) (€/MWh)	Hydrogen (€/kg)
2020-2025	300-600	1.5%	75-80%	25-50	1.5-3.0
2025-2030	250-500	1%	80-82%	15-30	1.0-2.0
Up to 2050	<200	<1%	>82%	10-30	0.7-1.5

^{*}Hydrogen production cost for hydrogen delivered at 30 bar pressure and 99,99% purity

**HHV = Higher Heating Value

<u>Source:</u> Green Hydrogen for a European Green Deal A 2x40 GW Initiative – (Wijk, Chatzimarkakis) Hydrogen Europe



Source: Carbotopia presentation FSR online WS on very-low/decarbonized hydrogen from natural gas 15 April 2020

Note: 96 EUR/MWh = 3,2 EUR/kg 1kg H₂ contains 33,33 kWh

Source: THE ROLE OF POWER TO GAS IN THE ENERGY VALUE CHAIN AND THE LCOE VALUES OF DIFFERENT P2G SOLUTIONS – Á. Törőcsik – REKK – Power To Gas Forum, Budapest 18 February 2020

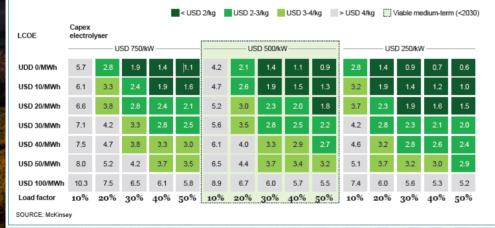
1) Overview of the H₂ production technologies



COSTS Continued



Cost of renewable hydrogen with varying LCOE and load factors $\ensuremath{\mathsf{USD/kg}}\xspace\ensuremath{\mathsf{H}}_2$

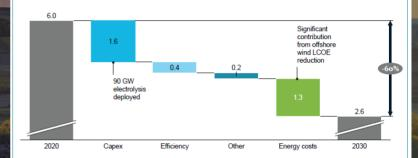


Source: Path to hydrogen Competitiveness - Hydrogen Council

Exhibit 13 | Renewable hydrogen from electrolysis cost trajectory

Cost reduction lever for hydrogen for electrolysis¹ connected to dedicated offshore wind in Europe (average case)

USD/kg hydrogen



. Assume 4,000 Nm3/h (~20 MW) PEM electrolysers connected to offshore wind, excludes compression and storage

.. Germany assumed

SOURCE: H21; McKinsey; Expert interview

Capex decreases ~60% for the full system driven by scale in production, learning rate, and technological improvements.

Increasing system size from ~2 MW to ~90MW.

Efficiency improves from ~65% to ~70% in 2030.

Other O&M costs go down following reduction in parts cost and learning to operate systems.

Additionally, storage may become cheaper (not included).

Energy costs² offshore wind LCOE decreases from 57 to 33 USD/MWh, and is assumed to be dedicated to hydrogen production.

Grid fees decrease from ~15 to 10 USD/MWh.

Load factor of 50%, i.e. ~4,400 full load hours equivalent.

2) P2G's role in the energy systems of the future

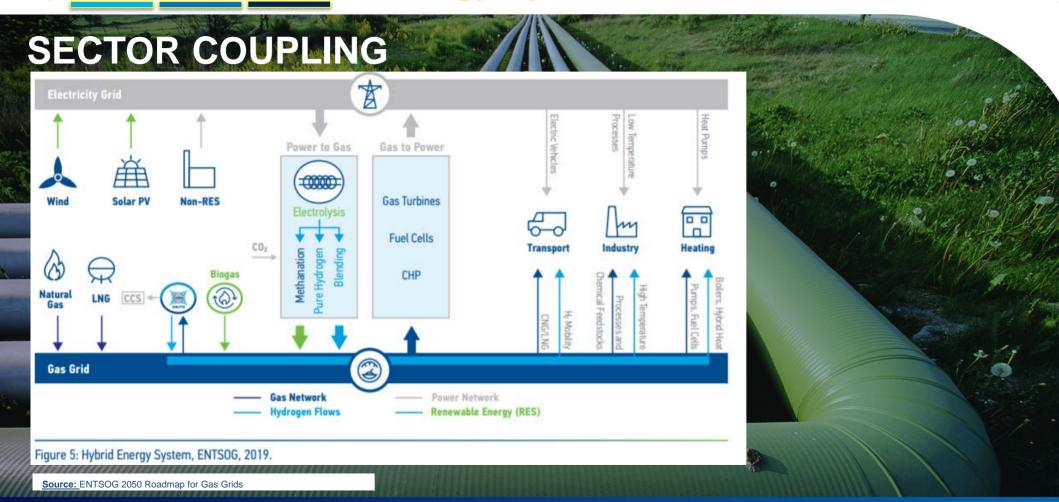




Source: TENNET.eu - Actual and forecast wind energy feed-in-

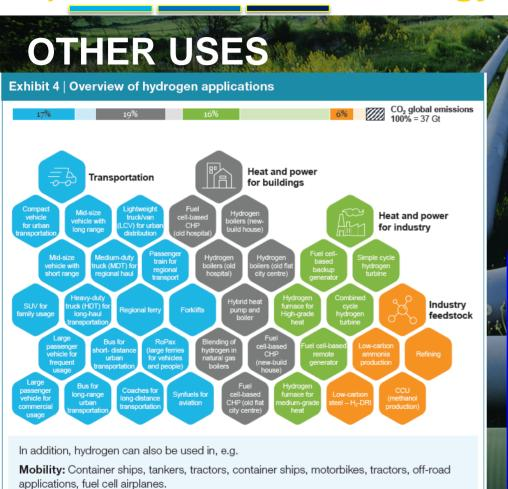


2) P2G's role in the energy systems of the future



2) P2G's role in the energy systems of the future





Other: Auxiliary power units, large scale CHP for industry, mining equipment, metals

Source: Path to hydrogen Competitiveness - Hydrogen Council

processing (non-DRI steel), etc..

Has the potential to contribute to the decarbonisation of power and gas systems, certain

Hydrogen complements electrification and provides

large potential for synergies between production,

Can ensure long-term utilization of the existing (modified?) gas grids

industrial processes and transport

Note the challenges!



GET IN TOUCH

- www.energy-community.org
- Ener_Community
- in /company/energy-community
- f /Ener.Community
- /EnergyCommunityTV