# CARBON-PRICING IN ELECTRICITY AND HEAT IN THE ENERGY COMMUNITY CONTRACTING PARTIES

By Professor Pantelis Capros, E3Modelling

Modelling Coordinator: Dr Maria KANNAVOU, E3Modelling

Project Manager: Alkistis Florou, E3Modelling

<u>Project:</u> Energy Community Study on Carbon Pricing February, 2021



### Background

- Legal obligation EU Acquis includes EU ETS and others
- •Objective:
  - Impact assessment of carbon pricing in the power and heat sector, prospectively as the EU ETS
  - Implementation of the rest of EU Acquis, regarding
    - Opt-out
    - RES
    - Market integration
  - Combine carbon pricing with market integration
- Main challenges faced in the Energy Community region
  - Opt-out and reluctance to invest in coal plants
  - Coal-lignite mining subsidies
  - Poor development of gas infrastructure and gas market depth
  - Renewables development is economically attractive but is obstructed by grid expansion, land-use and electricity system reserve resources
  - Market integration is progressing too slowly
  - Market competition and full cost recovery is not yet fully established
- Costs, decommissioning program and baseline investment in RES based on consultation with the CPs.

### Coverage

- •Energy Community countries, i.e. WB6 and Ukraine, Georgia and Moldova included, and Romania, Bulgaria and Greece
- South-east European region interconnected model
- •Time horizon: 2015 to 2040
- •Calibration to 2015 and estimation of 2020 using data until 2018
- COVID-19 impacts not included

### **Model outputs - projections**

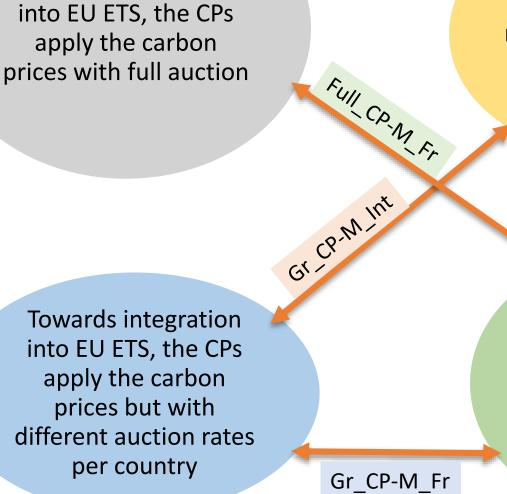
- Project into the future the electricity and heat production sectors under scenario-based assumptions
- PRIMES-IEM model projections:
  - Investment in power plants and heat units, Power generation by individual plant and by type, Imports-exports
  - Retail market prices, simulations of wholesale, balancing and reserve markets
  - Fuel consumption CO2 emissions
  - Unit cost of electricity and heat production, decomposed by cost item



**BSL**: Baseline – Asymmetric policies:

- EU MS apply EU ETS and the CPs do not
- The market remains fragmented

Variant: Baseline and Cross Border Adjustment Carbon tax



Towards integration

Full\_CP-M\_Int

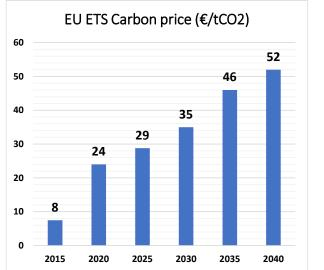
### Power and gas market integration achieved

Power and gas market remain fragmented

E<sup>3</sup>Modelling

### **Full Carbon Pricing**

- 100% auctioning of allowances from 2025 onwards
- Applies on power generation and district heating
- •No exemptions
- Recycling of revenues in national public budget



### **Gradual Carbon Pricing – Auctioning rates**

	•	<b>•</b>		
Auctioning rates	2025	2030	2035	2040
Bosnia & Herzegovina	25%	30%	75%	100%
Serbia	25%	30%	75%	100%
Ukraine	25%	30%	75%	100%
North Macedonia	30%	65%	85%	100%
Montenegro	30%	65%	85%	100%
Kosovo (*)	15%	35%	65%	85%
Albania	100%	100%	100%	100%
Georgia	100%	100%	100%	100%
Moldova	100%	100%	100%	100%

### **Electricity and Gas market integration**

- Electricity markets integrated from 2025 onwards
  - Net Transfer Capacities increase at least at 70% of technical capacity
  - Allocation of interconnection capacity based on market clearing prices, in Day-Ahead and Intra-Day markets
  - Couples wholesale markets in Day Ahead, Intra-Day and Balancing
  - Ancillary services procurement can be cross-border
  - Regional coordination of System Operation
- Gas markets integrated
  - Diversification of gas origins thanks to infrastructure allowing better connectivity, access to LNG and inverse-flows
  - Gas supply possibilities increase in the WB area and average gas prices decrease compared to fragmented gas markets

### **Electricity and Gas market remain fragmented**

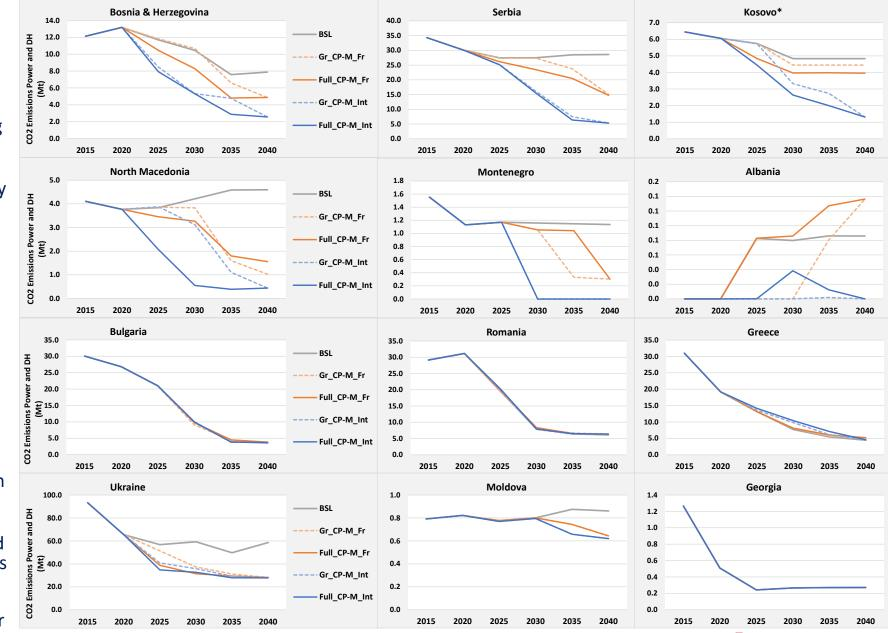
### • Electricity markets

- NTC remain as today and allocation of capacities do not depend on wholesale markets
- Markets are not coupled
- Ancillary services and balancing remain at a national level
- •Gas markets fragmented
  - Lack of gas-to-gas competition and poor development of gas supply discourage investment in gas power plants in the WB



### CO2 Emissions Power and DH (Mt)

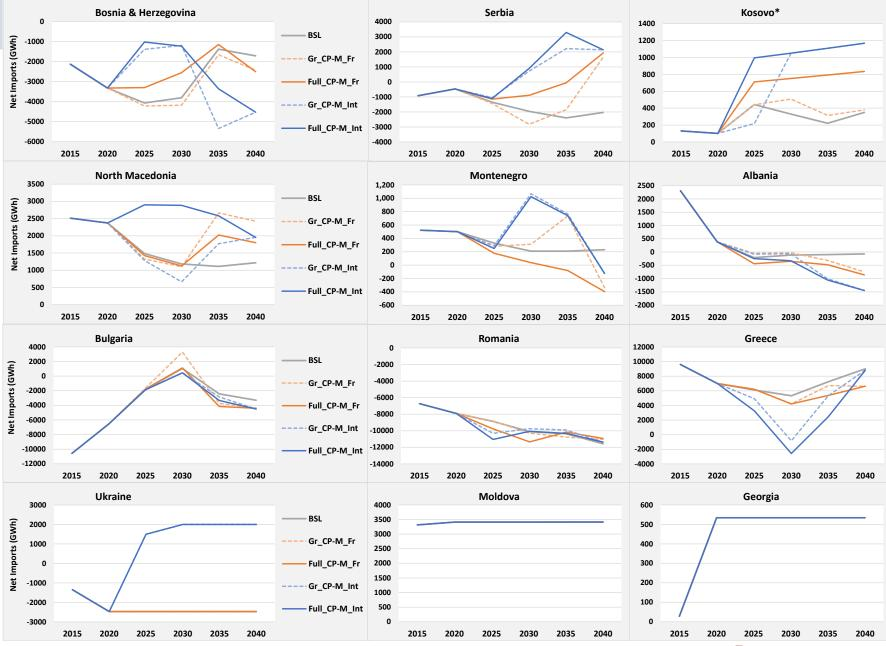
- Carbon pricing reduces carbon dioxide emissions, as expected. The system achieves a low carbon footprint until 2040, and in several countries from 2030 onwards. Then carbon-free electricity is suitable for carrying decarbonisation in heating and mobility.
- The gradual carbon pricing policy implies a delay in carbon intensity reduction until 2030; the delay, however, is small in several countries, unless combined with market fragmentation in which case emission reduction until 2030 is not obvious compared to baseline trends.
- However, the most decisive factor for emission reduction is market integration, especially if seeking significant emission reduction by 2030. The superiority of market integration compared to fragmentation remains visible until 2040.
- Market fragmentation combined with gradual carbon pricing leads to emissions that differ only slightly from baseline trends in 2030; the emissions reduce after 2030 under such conditions.



Modelling

### Net Imports (GWh)

- Carbon pricing reduces exports from or increases imports to carbon-intensive countries; gradual application of carbon pricing delays the effects.
- Market integration allows carbon-intensive countries to increase imports while performing transition without caring about maintaining highlyemitting domestic resources for system purposes; after establishing a low-emission profile, the previously carbonintensive countries may balance trade again, thanks to market integration.
- Integration facilitates the acceleration of RES deployment thanks to the cross-border sharing of balancing resources.
- Market fragmentation hinders high deployment of RES and maintains unnecessary carbon costs
- The contrast of projections regarding market integration versus fragmentation is similar in both gradual and full application of carbon pricing.

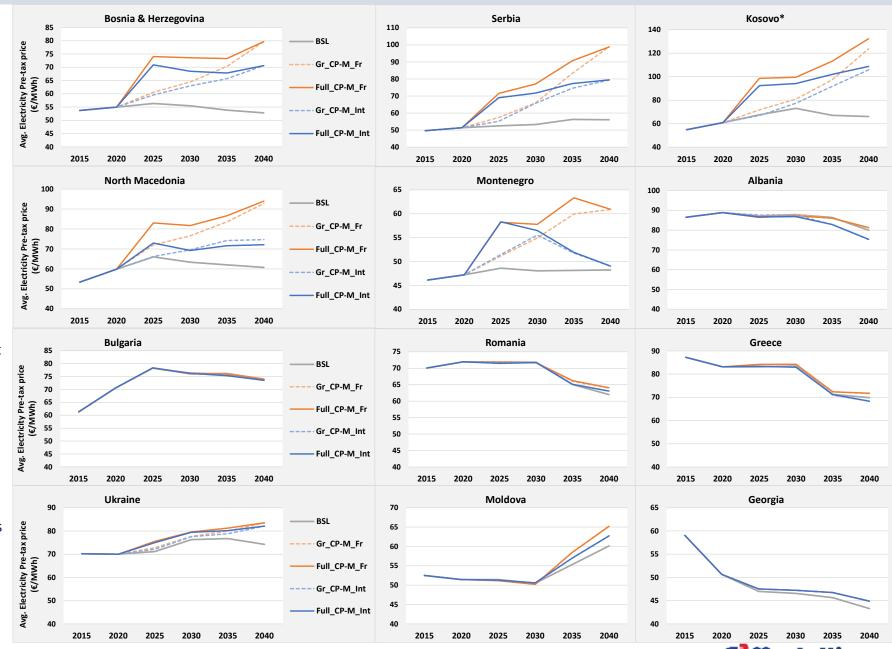


# IMPORTS-EXPORTS QF E CTRICITY

Modelling

### Avg. Electricity Pre-tax price (€/MWh)

- Carbon pricing, based on auctioning of allowances, pass through to consumer prices high carbon costs when there is inability to equally reduce emissions.
- Maintaining heavy emitters in operation for system purposes prevents high responsiveness to rising carbon costs. Similarly, poor conditions hindering the development of carbon-free resources and their balancing facilities also reduce resilience to carbon prices.
- Lack of market integration and poor gas supply conditions imply high adverse impacts on consumer prices of electricity when applying full carbon pricing. Unless removing such hindering factors, gradual carbon pricing is the only possible relief.
- But, implementation of market integration and facilitation of gas investment can relax system constraints, reduce costs through imports in the medium-term and enable RES investment and balancing facilities, an evolution that can maintain electricity prices within a reasonable range throughout the projection period.
- A possible combination of market integration with gradual carbon pricing can be a successful solution for carbonintensive countries, to manage transition and affordability in the medium-term.
- Combining market fragmentation with gradual carbon pricing leads to poor gains in emission reduction in the mediumterm, as well as in the longer-term, which prevents the system to transform according to potential and, adversely, makes the electricity prices vulnerable to future full carbon pricing in a later stage.



Modelling

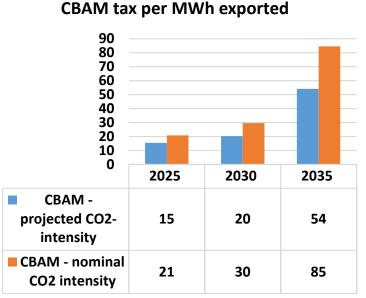
### **CBAM** scenarios

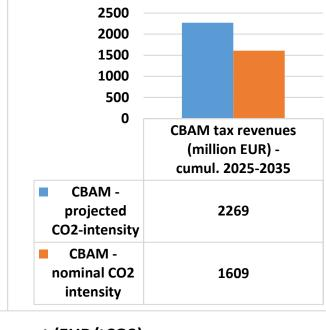
Carbon tax on power flows exported by non-EU to EU

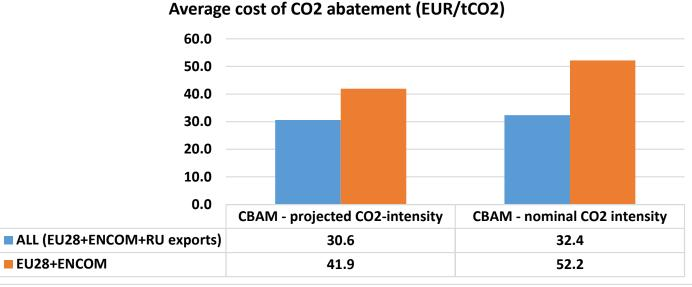
- Taxation of transactions not feasible
- Taxation of physical flows is feasible. Alternative tax bases:
  - CO2 intensity of exporter
  - Nominal CO2 intensity
  - Carbon tax = EU ETS

### Model-based simulation

- PRIMES model optimal power expansion and operation in a full interconnected system of >40 countries (incl. EU, other European countries and Energy Community
- 2020-2035
- Russian exports depend on carbon price
- Basic (no CBAM) scenario is the MIX55 projection performing -55% GHG in 2030 and carbon neutrality by 2050 in the EU
- Impacts on
  - Emissions
  - Trade and power investment
  - Costs, prices
- Cost-effectiveness analysis of CBAM versus ETStype carbon pricing shows that CBAM in proportion to CO2 Intensity of exporters is superior to taxing according to a nominal CO2 intensity
- Total tax revenues are small compared to the turnover of the whole EU power market



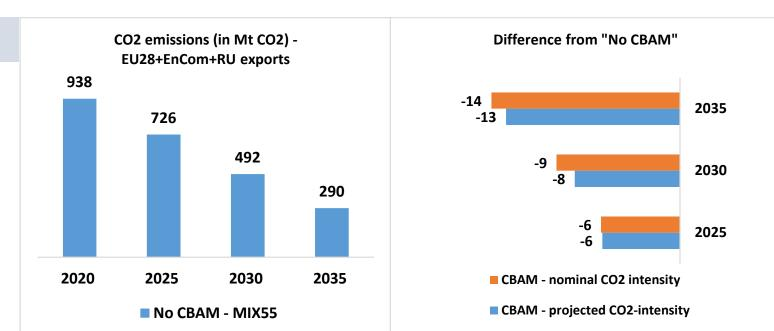




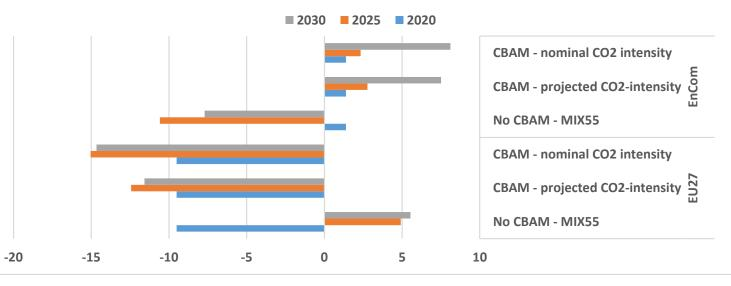
### **E**Modelling

### Impact analysis of CBAM

- The CBAM implies substitution of imported power flows by domestic generation. Power capacity mix adjusts, as well as system operation and trade.
- The CBAM implies a slight increase in CO2 emissions in the EU compensated by reduction in emissions in the exporting countries, including EnCom and Russia.
- •The net impact on emissions is negative, of the order of 1.2% cumulatively 2025-2035
- The CBAM has significant impacts on EnCom power sectors: the dynamic evolution after readjustment of capacity expansion and trade transforms several of the EnCom countries from exporters to importers and slow down investment.
- The overall impacts on EU trade are small and mainly concern South East area, Hungary, Slovenia, Croatia, Romania and the Baltic countries. Noticeable are the effects on Germany.



Net imports (in TWh) - EU28+EnCom+RU exports



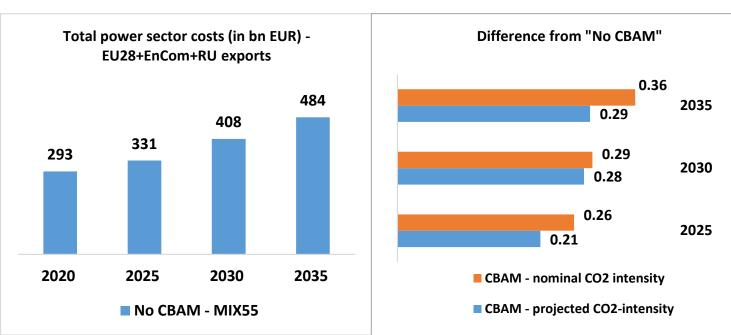


# **CBAM** SCENARIOS

### Impact analysis of CBAM

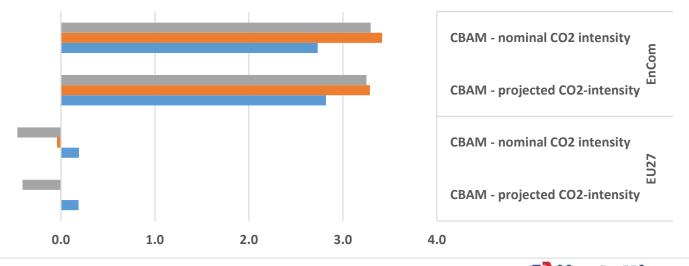
- The CBAM cases are costlier than the no-CBAM case – the additional costs are however small (0.1% cumulatively 2025-2035)
- •The cost impacts on the EU are negligible
- Conversely, the cost impacts on the EnCom countries are significant
- Electricity prices in the EnCom countries affected by CBAM need on average to increase by approx. 3 EUR/MWh (5% above the no-CBAM case)
- The CBAM cases involve higher RES but also higher use of natural gas compared to the no-CBAM case. However the changes are small in the EU. The reduction of coal use is significant in the EnCom countries, but also RES generation is slightly affected negatively.

-1.0



Difference in average electricity price from No CBAM - MIX55

**2035 2030 2025** 



Modelling

10

## **Concluding remarks**

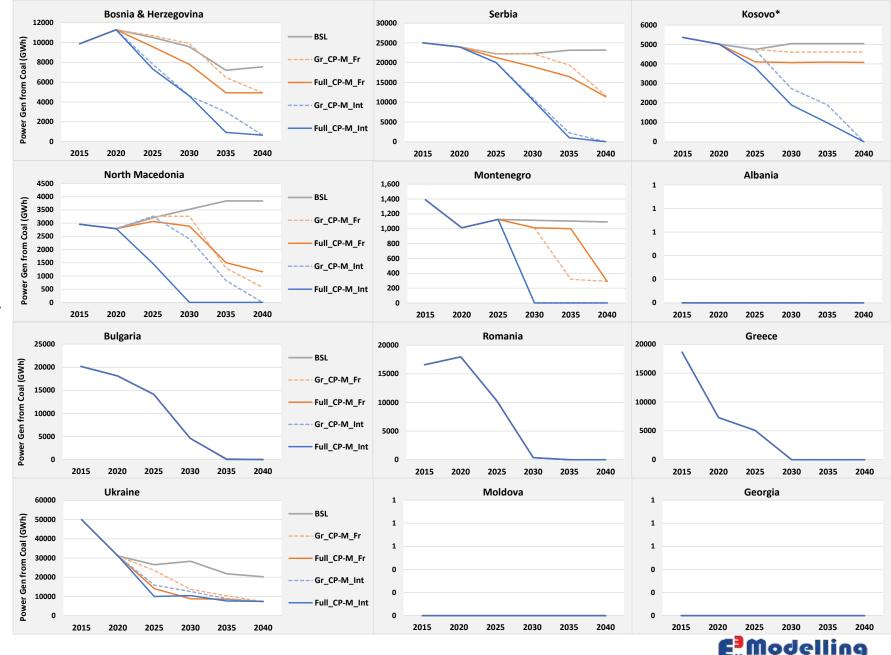
- •The prospect of adhering to the EU ETS is an essential instrument within long-term climate-neutrality strategy. EU ETS is the backbone of the strategy and is a major enabling condition for the policies for Renewables, the Internal Market and System Integration
- •Asymmetry exists among the Contracting Parties regarding resilience and adaptability to carbon pricing in electricity and heat production. A coordinated approach towards the EU ETS can include different auctioning shares by country during a transition period.
- •The analysis has shown that <u>electricity and gas market integration</u> is of crucial importance for costeffectiveness and for mitigating adverse effects (prices, stranded assets, etc.).
- •The case of persisting market fragmentation is detrimental both for consumer costs and the pace of adaptation towards low emissions.
- •If market integration is achieved, a transition involving gradual increase in auctioning shares is cost-effective for system restructuring and for low emissions no need to apply full auctioning immediately, if market integration is effective.
- •A CBAM carbon tax on EnCom exports is an alternative option to domestic carbon pricing. The CBAM has negative cost impacts on EnCom, reduces CO2 emissions but also reduces trade of electricity. CBAM does not help power system restructuring in the EnCom countries and dismantles market integration. CBAM is an inferior policy option compared to domestic carbon pricing in the power sector.





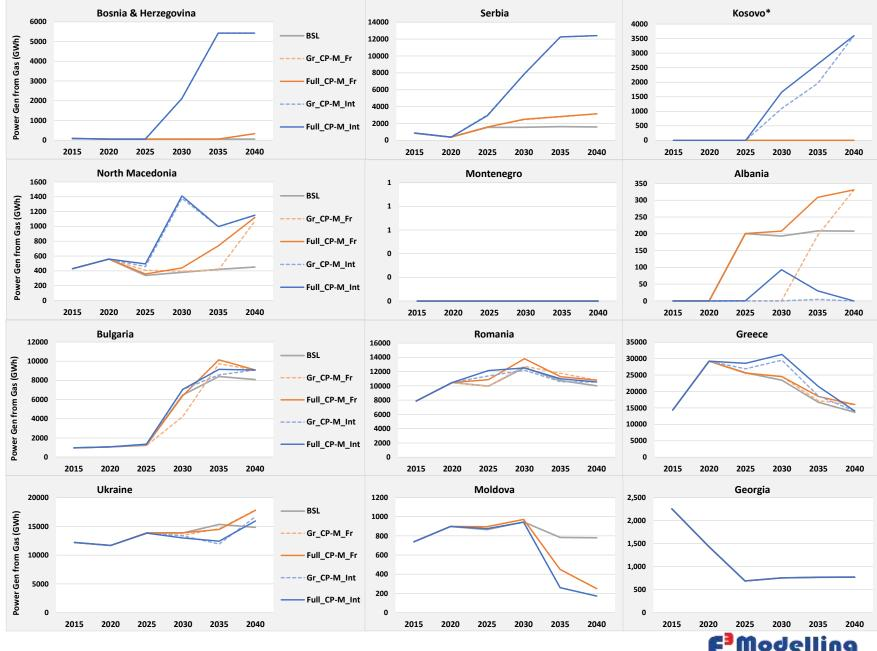
### Power Gen from Coal (GWh)

- Carbon pricing reduces power generation from coal, as expected.
- •The gradual application of carbon pricing delays the impacts on coal.
- Market integration is an essential condition for performing coal phase-out until 2030 or immediately after 2030 without adverse effects on system reliability and costs
- Market fragmentation conditions obliges the system to maintain coal in operation until 2040.
- Gradual carbon pricing combined with full market integration is sufficient to enable coal phase-out in a reasonable time frame.



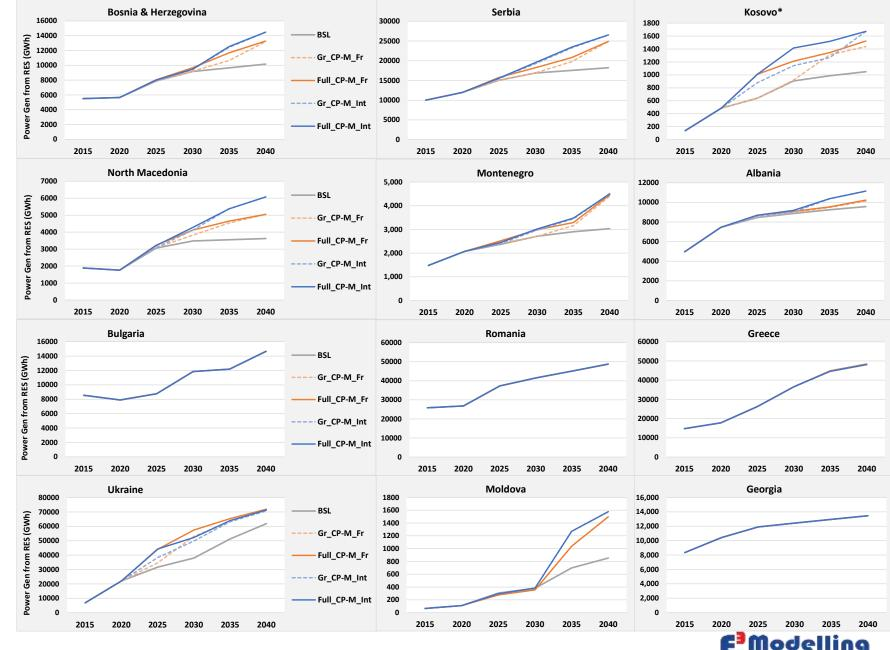
### Power Gen from Gas (GWh)

- Carbon pricing promotes coal substitution by gas, but this depends on gas supply conditions, which also influence large-scale deployment of RES due to balancing requirements.
- Thus, market integration of both gas and electricity is an essential condition for smooth transition. Improved gas supply conditions include diversification of gas origins to get cheaper, secure and more flexible gas. The broad regional market perspective facilitates new gas investment.
- Under these conditions, the projections show new CCGTs emerging in the Western Balkans playing an important role in the balancing, the facilitation of RES integration and electricity trade.
- Under market fragmentation, the new gas investment does not take place, which obstructs both the transition and deployment of RES.
- The options regarding the gradual or full application of carbon pricing play a minor role as an enabler of gas investment.



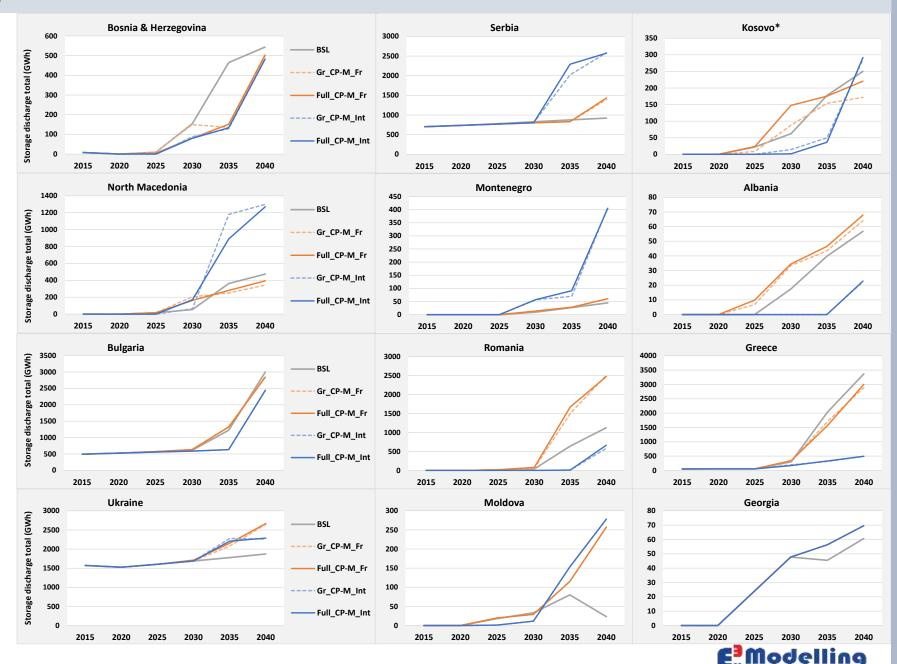
### Power Gen from RES (GWh)

- Carbon pricing accelerates RES deployment, significantly above baseline trends, which also are ascending. Carbon pricing can induce a doubling of RES-E shares until 2040 in the majority of simulated countries.
- In most non-EU countries, the pace of RES growth is modest before 2030 and much faster after 2030; this is related to the low cost of coal.
- Gradual carbon pricing delays the deployment of RES and when combined with market fragmentation RES deployment is slow.
- Market integration pushes RES upwards in all cases of carbon pricing (gradual or not)
- Market fragmentation, counteracts carbon pricing, and significantly limit the potential of RES at least until 2030. Market fragmentation combined with gradual carbon pricing lead to almost unchanged RES-E in 2030 compared to the baseline.
- In contrast, market integration combined with gradual carbon pricing is sufficient to induce high RES-deployment until 2030 in most countries.



### Storage discharge total (GWh)

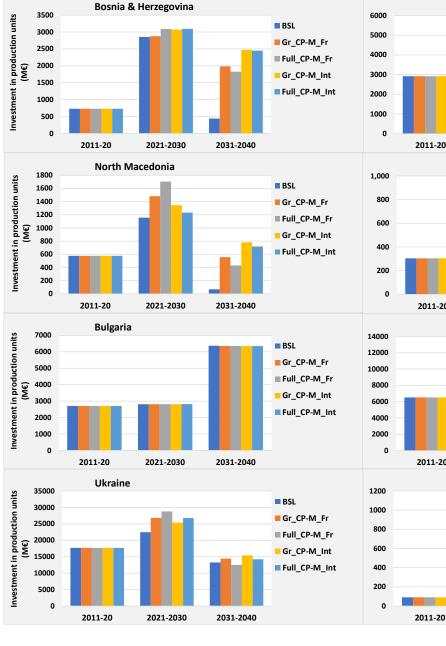
- Storage development and the discharging-charging cycles are endogenous in the modelling
- Market integration, combined with carbon pricing, induces higher RES and at the same time implies an increase in storage
- In contrast, storage increases much less under market fragmentation conditions
- •The cross-border sharing of balancing resources relaxes the use of storage facilities in the EU countries of the region
- Storage is of decisive importance in the cases of Montenegro, Kosovo and Ukraine.

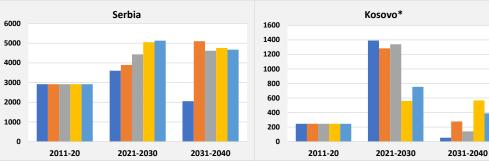


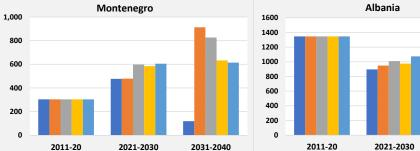
# STORAGE SYSTEMS - OUTPUT

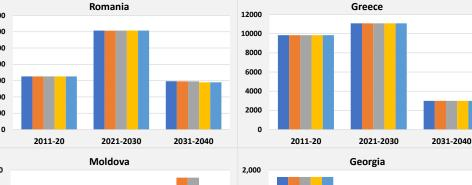
### Investment in production units (M€)

- The transition towards low emission is capital-intensive, as expected. The capital amounts needed in the future are much higher than in the recent past.
- The bulk of investment expenditures takes place in the first decade rather than in the second, in the majority of countries. In the long-term, the reduction of RES costs implies investment savings.
- The market integration context facilitates investment and increases expenditures in the long-term, compared to market fragmentation.
- In the medium-term, the cases of Kosovo, North Macedonia and Montenegro are indicative of investment cost savings enabled by market integration, as market integration implies lower domestic resources for system purposes, compared to market fragmentation.

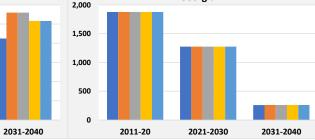








2021-2030



Modelling

2031-2040